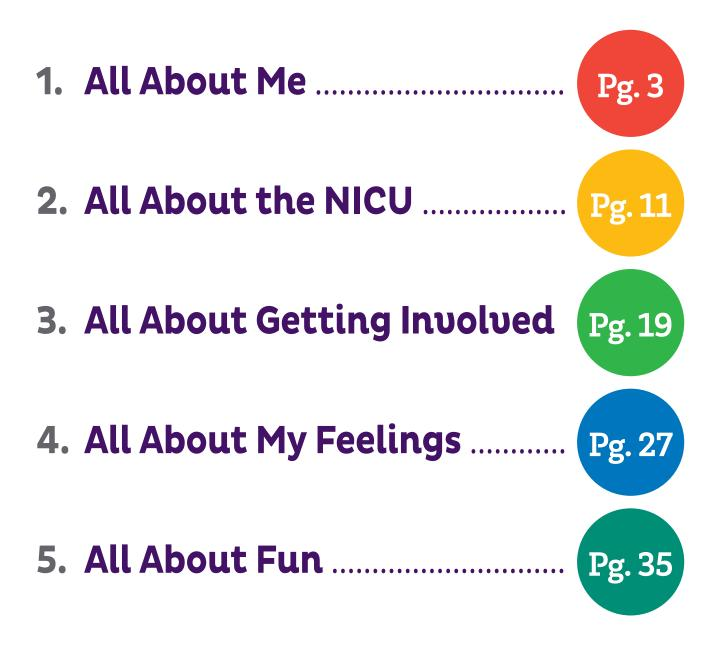

All About Baby's Hospital Stay

A Sibling's Activity Guide to the NICU Experience

CHRISTUS GOOD SHEPHERD Health System

Table of Contents





All About ME





Baby is here! Yay! Use the activities in this section to introduce yourself and get to know baby.





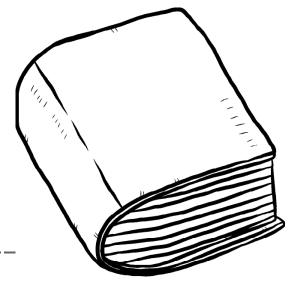
Tell your new baby all about you.






My favorite food is

My favorite book is







My favorite TV show is




Draw yourself for baby.








Draw your family for baby.





Circle one. Color the picture.



CONGRATULATIONS

Big Sister Certificate

ن ا ا ب ا

day of _ On this

Name

Is now and forever a

Big Sister

9

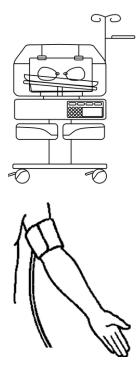
All About the NICU

2

Baby was born but must stay in a part of the hospital called the NICU. The NICU is a special place in the hospital for small and sick babies. Babies stay in the NICU so physicians can help them grow and get stronger. Use the pages in this section to learn more about the NICU.



Talk about these words with your caregiver.



Isolette

A special bed that protects baby and helps them grow and get stronger.

Blood pressure cuff

A tool used to measure how well baby's heart is pumping blood through their body.




Breast pump

A bottle that collects mommy's milk to feed baby so they can grow and get stronger.



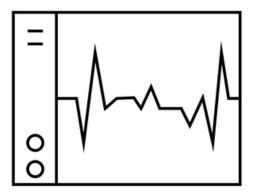
Nasal cannula

Small tubes that go in the nose to give baby extra air and help them breathe.









Pulse oximeter

A small wrap connected to a wire that measures baby's oxygen levels.

NG tube

A small, soft tube in the nose that leads to the stomach. Milk goes into it to feed baby.

I.V.

A small straw that is put into a vein to give baby medicine.

Vitals monitor

A computer that shows nurses and physicians how well baby's body is working.



If you visit the NICU, you might ...





Dim lighting



Physicians and nurses



A lot of babies



Many machines



Tubing and wires









1. Wash your hands

To keep germs away from baby

2. Speak in a low voice So baby's ears will not hurt

3. Move slowly and gently

To keep you and baby safe



Write questions you might have about the NICU here.

If you would like, share these questions with your caregiver or baby's nurse.

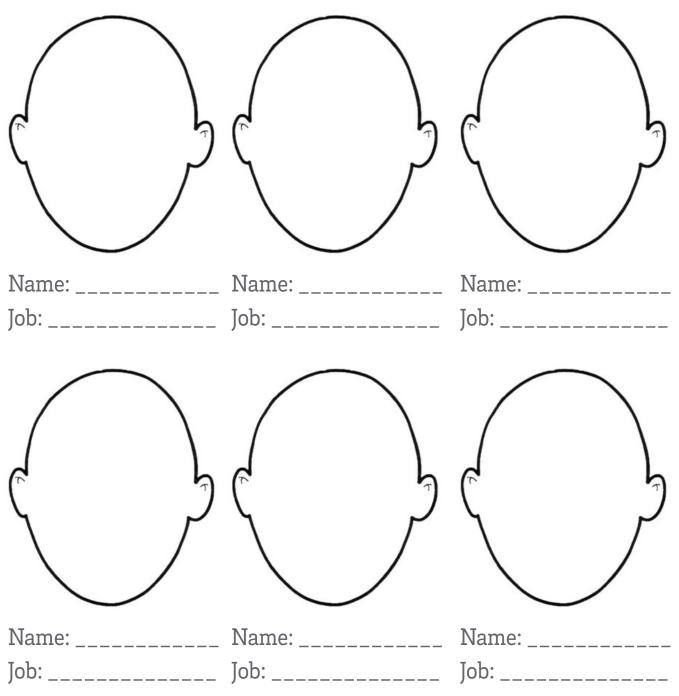
All About Getting INVOLVED




You might not be able to spend alot of time with baby in the NICU. But there are so many ways to let baby know you care about them. Use the activities in this section to do that!

Who is taking care of **BABY**?


Keep track here.





How can you help with **BABY**?


Here are some ideas.



Gather diapers and other supplies.



Keep baby's NICU space tidy.



Get baby's room ready for home.



Pick out baby's clothes.



Find these items for baby to have in the NICU.



Share a Story

Share your favorite book with baby! Your caregiver can read it when they visit.

Draw a Picture

Draw a picture for baby to show them what outside looks like.

Picture of you

Find a picture of you to hang in baby's isolette. Baby will know what you look like.




Song or story

Record a song or story for baby. This will comfort baby when they feel sad.



Write a letter

Write a letter to baby. You, a caregiver, or a nurse can read it to them.



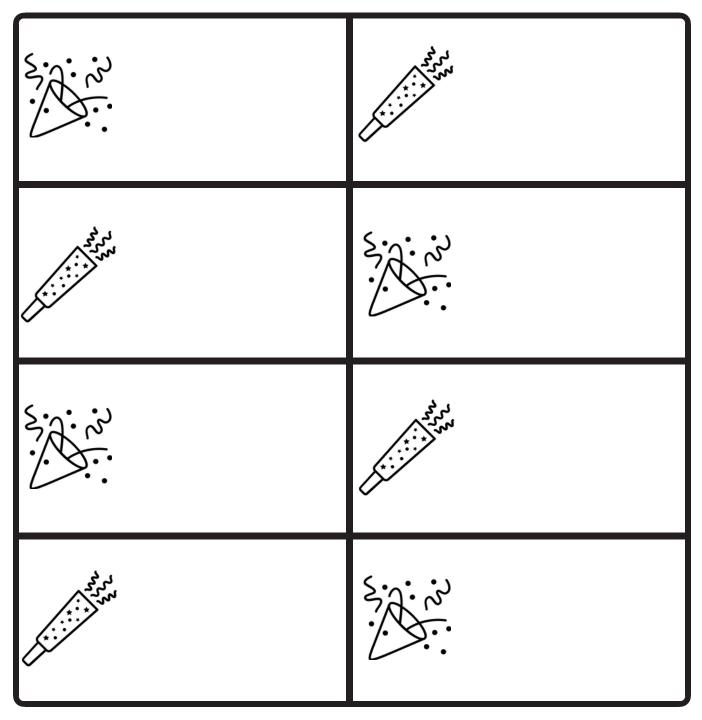
Picture of family

Find a picture of your family to hang in baby's isolette.




BABY'S Progress

Ask your caregiver for updates on baby and keep track of them here.





Use this space to create a name plate for baby's isolette.



Have a caregiver help you cut it out.


All About My FEELINGS



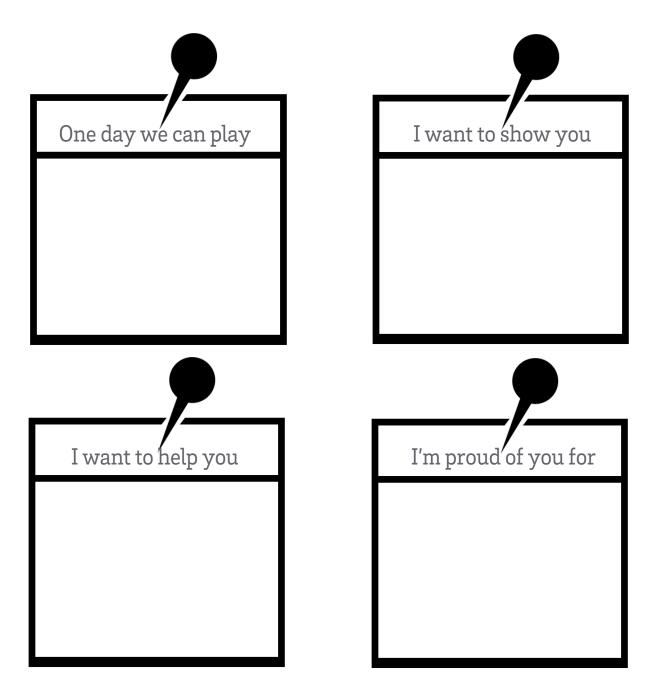
Having your new baby in the NICU can be hard. You might have many different feelings during baby's stay. Use the activities in this section to explore your feelings.



Finish the sentences below. You, a caregiver, or a nurse can read them to baby.








Use your own paper to write more messages to baby. You could even create a mailbox and put it by baby's isolette to put your messages in.



While baby is in the NICU, you might have a lot of different feelings. You can talk about them here.



Josel BETTER I need to...


Circle the ways your caregiver can make you feel better when baby is in the NICU.




be hugged



spend time with my caregiver

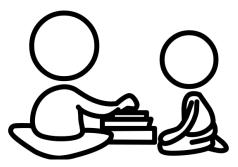


go outside



talk

listen to music




play

What are other ways your caregiver can make you feel better while baby is in the NICU?



What do you think this sibling is **THINKING**?

Color the picture and talk to a caregiver.





Give these coupons to your caregiver to spend some extra time with them.





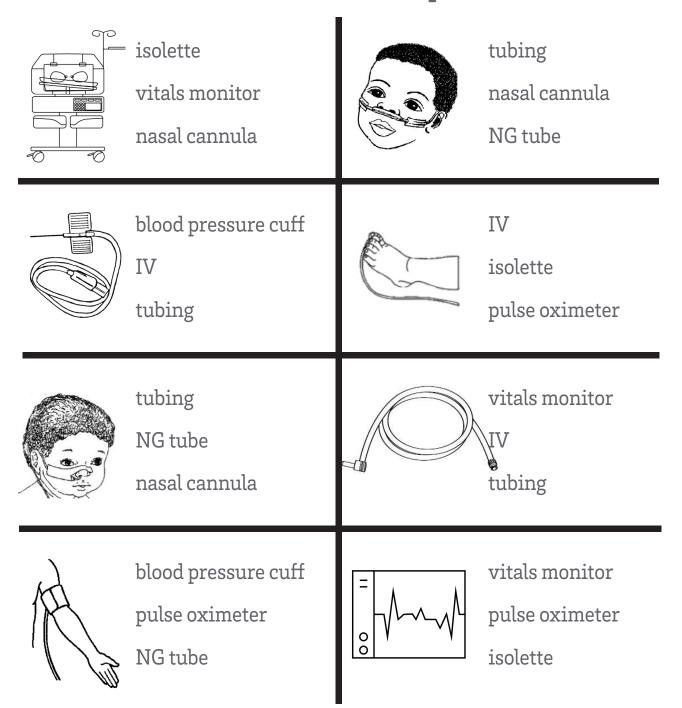
All About FUN



There is so much to learn when your baby is in the NICU, but it is important to have fun, too! Use the fun activities in this section to show what you know!

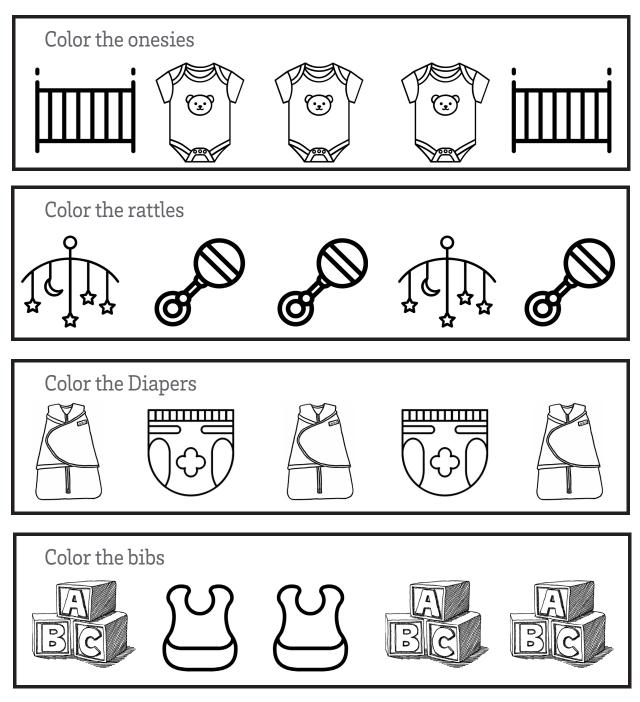


Circle the word that matches the picture.





Follow the instructions in each box.

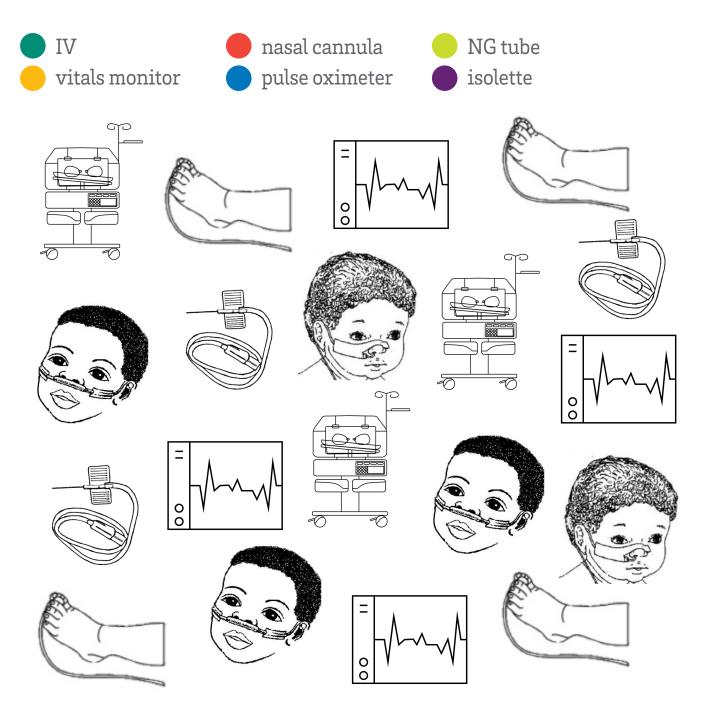








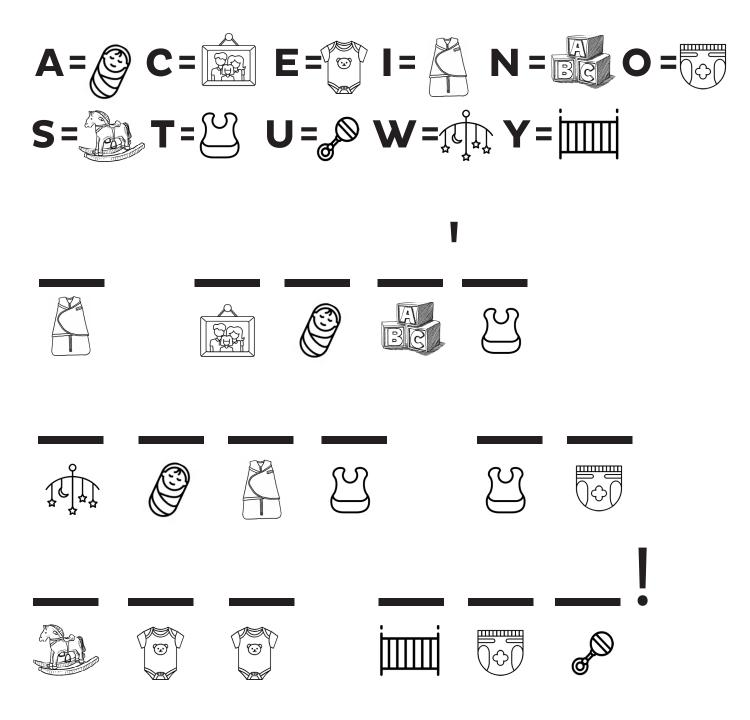
Use the guide to color the NICU equipment.





Secret message from the NICU

Use the key to solve the message.





Playtime with baby



Image INDEX

License by hunotika from the Noun Project, pg. 4 Birthday Cake by Akriti Bhusal from the Noun Project, pg. 4 Crayon by Cassie McKown from the Noun Project, pg. 4 Dinner Plate by Juraj Sedlák from the Noun Project, pg. 5 Book by David from the Noun Project, pg. 5 TV by Ralf Schmitzer from the Noun Project, pg. 5 User by Adreine from the Noun Project, pg. 6 Baby Holding Bear from Twisty Noodle, pg. 7 House by Anton Noskov from the Noun Project, pg. 8 Scissors by Alina Oleynik from the Noun Project, pg. 9, 10 Incubator from Ultra Coloring Pages, pg. 12, 36, 38 Blood pressure cuff from ccn.aacnjournals.org, pg. 12, 36 Nasal cannula from www.nzdl.org, pg. 12, 36, 39 Pulse ox from vitalitymedical.com, pg. 13, 36, 39 NG Tube from www.nationwidechildrens.org, pg. 13, 36, 39 IV from nursing411.org, pg. 13, 36, 39 Vitals Sign Monitor by Myly from the Noun Project, pg. 13, 36, 39 Eyes by GB from the Noun Project, pg. 14 Nightsky by Weltenraser from the Noun Project, pg. 14 Baby by Artem Kovyazin from the Noun Project, pg. 14, 38, 40 Heartbeat sreen by Nook Fulloption from the Noun Project, pg. 14 Doctor by Mahmure Alp from the Noun Project, pg. 14 Air tubing from mms.mckesson.com, pg. 14, 36 Ear by LAFS from the Noun Project, pg. 15 Hush by B Farias from the Noun Project, pg. 15 Bell by Gregor Cresnar from the Noun Project, pg. 15 Baby crying by Deemak Daksina from the Noun Project, pg. 15 Hand by BomSymbols from the Noun Project, pg. 15 Cold by Shashank Sahay from the Noun Project, pg. 15 Surgical mask by Sebastián Crespo from the Noun Project, pg. 15 Gloves by Creative Mahira from the Noun Project, pg. 15 Baby in Incubator from Bulk Coloring, pg. 16 Hand Wash by Erman Tutan from the Noun Project, pg. 17 Silence by TrentoFuckingCity from the Noun Project, pg. 17 Slow Sign from Print & Copy Factory, pg. 17 Blank Head From The Education Center, pg. 20 Bottle and Diaper by Danil Polshin from the Noun Project, pg. 21, 40 Baby jumpsuit by parkjisun from the Noun Project, pg. 21, 40 Baby room by Becris from the Noun Project, pg. 21

Broom by banoshi from the Noun Project, pg. 21 Blanket by Alex Muravev from the Noun Project, pg. 22, 40 Portrait by Bakunetsu Kaito from the Noun Project, pg. 22 Picture by Alex Muravev from the Noun Project, pg. 22 Teddy Bear by Creative Stall from the Noun Project, pg. 23, 40 Family Portrait by Nherwin Ardona from the Noun Project, pg. 23 Music by Natasja Buer Toldam from the Noun Project, pg. 23 Letter by Olga from the Noun Project, pg. 23 Confetti by WARPAINT Media Inc. from the Noun Project, pg. 24 Celebrate by Made by Made from the Noun Project, pg. 24 Note by Mundo from the Noun Project, pg. 28 Happy Emoji by Luke Peek from the Noun Project, pg. 30 Sad emoji by Luke Peek from the Noun Project, pg. 30 Angry Emoji by Luke Peek from the Noun Project, pg. 30 Scared by Nasik Lababan from the Noun Project, pg 30 Confused by Hare Krishna from the Noun Project, pg. 30 Emoji by Shital Patel from the Noun Project, pg. 30 Child care by Danishicon from the Noun Project, pg. 31 Mom and daughter by Kevin Guenther from the Noun Project, pg. 31 Kids zone by Saeful Muslim from the Noun Project, pg. 31 Shrub tree by ProSymbols from the Noun Project, pg. 31 Talking by arejoenah from the Noun Project, pg. 31 Listening to music by HeadsOfBirds from the Noun Project, pg. 31 Sibling and Isolate by Lina Safar from "Rich and Creamy for Our Preemie", pg. 32

Book by Joshua Ganyon from the Noun Project, pg. 33 Movie by Geovani Almeida from the Noun Project, pg. 33 Lunch by Made by Made from the Noun Project, pg. 33 Board game by Juan Pablo Bravo from the Noun Project, pg. 33 Slide by Steph Szabo from the Noun Project, pg. 33 Sleepsack by CHRISTUS Health, pg. 37, 40 Maze by Matthew Davis from the Noun Project, pg. 38 Pacifier by Ben Davis from the Noun Project, pg. 40 Bib by Cynthia Alarcón from the Noun Project, pg. 40 Rattler by Oksana Latysheva from the Noun Project, pg. 40 Baby Mobile by Made by Made from the Noun Project, pg. 40 Crib by Creative Stall from the Noun Project, pg. 40 Older Brother Take Care Of His Baby Brother from coloringsun.com, pg. 41

All About Baby's Hospital Stay[™] 2018 Lauren Brooks – lauren.brooks172@gmail.com University of Georgia Department of Human Development and Family Science

CHRISTUS Good Shepherd Health System complies with applicable Federal civil rights law and does not discriminate on the basis of race, color, national origin, age, disability, or sex. ATENCIÓN: Si habla español, tiene a su disposición servicios gratuitos de asistencia lingüística. CHÚ Ý: Nếu bạn nói Tiếng Việt, có các dịch vụ hỗ trợ ngôn ngữ miễn phí dành cho bạn.

